## **CJPH**

## Instructions for Authors (IFA)

**Submissions to the Journal** 

**Sections of the Journal** 

**Editorial Procedure** 

**Title Page** 

**Text** 

**Manuscript Submission** 

**References** 

**Tables** 

**Artwork and Illustrations Guidelines** 

**Electronic Supplementary Material** 

**Author Tools to Prepare Your Article** 

**After Acceptance** 

**Open Choice** 

**Research Data Policy** 

**Ethical Responsibilities of Authors** 

**Compliance With Ethical Standards** 

**Disclosure of Potential Conflicts of Interest** 

Research Involving Human
Participants and/or Animals



## **Informed Consent**

**English Language Support** 

#### **Submissions to the Journal**

The Canadian Journal of Public Health (CJPH) publishes peer-reviewed original articles, reviews and correspondence on all aspects of public health and preventive medicine. CJPH is a recognized vehicle for timely, high-quality, relevant research and commentary for the community of researchers, policy-makers, and practitioners to support knowledge transfer, contribute to understanding of complex public health problems, and inform decisions to promote the public's health.

Submissions from authors outside of Canada are encouraged and will be considered for peer review; these submissions should have relevance to public health in Canada.

All original contributions are reviewed by the editor and sent to two or more external reviewers as part of a double-blind peer review process (authors and reviewers are anonymous; except for the Innovations in Policy and Practice section, which is non-blinded). The editor reserves the right to make editorial changes in all matter published in the Journal and cannot enter into correspondence about papers not accepted for publication.

#### **Sections of the Journal**

## Quantitative Research

The systematic empirical investigation of observable phenomena via statistical, mathematical or computational techniques. Quantitative data are any data that are in numerical form, such as statistics, percentages, etc. The researcher is hoping the numbers will yield an unbiased result that can be generalized to some larger population. Structured with objectives, methods, results, discussion/conclusion sections.

- Maximum word length: 3500 words, not including abstract, tables/figures, references
- Structured abstract: 250 words, with the following headings: Objectives, Methods, Results, Conclusion
- So What Section.
- Maximum number of references: 30

## Qualitative Research

Qualitative research is an umbrella phrase that describes many research methodologies (e.g., ethnography, grounded theory, phenomenology) which draw primarily on language-based and visual data generated from various techniques such as interviews, focus groups, observations and the analysis of in-situ texts and visual representations. Qualitative researchers ask broad questions and engage with social theory in the analysis and presentation of findings. Structured with objectives, methods, results, discussion/conclusion sections.

- CJPH publishes high-quality, theoretically-informed, methodologically-rigorous qualitative research about public health issues.
- CJPH emphasizes qualitative research that is engaged with contemporary developments in social theory and qualitative research methodology and that contributes to critical, informed public health knowledge, thinking and practice. The journal welcomes research based on various analytic strategies and forms of data.
- Purely descriptive research and reports of meeting proceedings are discouraged.
- Maximum word length: 5000 words, not including abstract, tables/figures, references
- Structured abstract: 250 words, with the following headings: Objectives, Methods, Results, Conclusion

- So What Section.
- Maximum number of references: 30

#### Mixed Research

The term "mixed research" refers to an emergent methodology of research that advances the systematic integration, or "mixing," of quantitative (closed-ended) and qualitative (open-ended) data within a single investigation or sustained program of inquiry. The basic premise of this methodology is that such integration permits a more complete and synergistic utilization of data than do separate quantitative and qualitative data collection and analysis. Structured with objectives, methods, results, discussion/conclusion sections.

- Maximum word length: 5000 words, not including abstract, tables/figures, references
- Structured abstract: 250 words, with the following headings: Objectives, Methods, Results, Conclusion
- So What Section.
- Maximum number of references: 30

## Population Health Intervention Research

Empirical study that uses quantitative, qualitative or mixed research methods to investigate a research question about an intervention aimed at changing the distribution of determinants of health in a population. Interventions can be planned and implemented outside or within the health and public health sector (see Hawe P, Potvin L. What is population health intervention research? (PDF) Can J Public Health 2009;100:i8-14). Research objectives can relate to the planning, implementation, efficacy, effectiveness, sustainability or scaling up of a population health intervention.

- Maximum word length: 4500 words, not including abstract, tables/figures, references
- Structured abstract: 250 words with the following headings: Intervention, Research Question, Methods, Results, Conclusion
- So What Section.
- Maximum number of references: 30

## Innovations in Policy and Practice

With this section, we wish to provide practitioners with a means to explore promising ideas at the implementation phase. In order to do so, we have a different submission system from the other article types. The IPP process consists of two steps: 1) submission of a fully-identified structured abstract for consideration; 2) if invited by the editors, submission within the same Editorial Manager record of a full (and fully-identified) manuscript for non-blinded peer review (meaning that authors and reviewers are transparent to each other).

## Step One – Structured Abstract

- See <u>published article</u> by Dr. Trevor Hancock, former Senior Editor, et al., describing this type of CJPH submission.
- Note that we require that authors (or at least lead authors and/or the majority of authors) are practitioners. Academics may take the lead in writing the article, if so requested by the practitioners, but the practitioners

- still have to be the main contributors to the article. In the Abstract, please include the names of all authors as well as their positions/roles in their organizations.
- Please note that we are interested in innovations that have been implemented, not innovative ideas or proposals for innovations; the latter might be appropriate for submission to the CJPH as a commentary.
- Submit a 250-word structured abstract as a new submission on the Journal website for initial evaluation and feedback. Use the following headings: Setting, Intervention, Outcomes, Implications

NOTE: You will need to follow the normal submission process, creating a title page as well as an abstract through the forms provided; however, rather than uploading a blinded manuscript for peer review, you will instead upload the abstract once again, this time with all authors and their affiliations included within the document.

# Step Two – Submission of manuscript to the same Editorial Manager submission record [once approval of the Abstract is received from Senior Editor]

- NOTE: Peer review of IPP submissions is non-blinded. Therefore, please upload a NON-blinded manuscript
  (i.e., with full author identification included) where "Blinded manuscript" appears. This file will be sent to
  the first round of peer review.
- Maximum word length: 3000 words, not including abstract, tables/figures, references
- The manuscript must contain the structured abstract (as described in Step One)
- So What Section.
- Maximum number of references: 30

#### **Systematic Review**

A systematic review reports on a systematic search in the literature for primary studies relevant to a well-defined research question. It summarizes the results of empirical qualitative or quantitative primary studies. Synthesis methods can be quantitative (meta-analysis) or qualitative (narrative synthesis) or mixed (mixed methods). Structured with introduction, methods, synthesis, conclusion sections.

- Maximum word length for all types of systematic reviews: 4500 words, not including abstract, tables/figures, references
- Structured abstract: 250 words, with the following headings: Objectives, Methods, Synthesis, Conclusion
- Maximum number of references: 50, with links if required to lists of retrieved and excluded articles
- Detailed search strategy (including key words) should be included in a supplementary file.

#### Commentary

Commentaries take a "position" and then bring forth arguments or evidence to support that position. Structured with content-appropriate headings and a conclusion section. The text summary (abstract) gives the reader an idea what the commentary is about.

- Maximum word length: 1500 words, not including abstract, tables/figures, references
- Text abstract: 200 words
- Maximum number of references: 15
- CJPH Commentaries have a reduced number of tables and figures (up to a total combined of 3).

#### Letter to the Editor

A Letter to the Editor is a letter sent to the journal about issues of concern from its readers. Letters are often, but not necessarily, reviews of a published CJPH paper, complimentary or critical of some aspect of the original paper. The authors of the original paper are invited to respond to the letter and both items get published together in the next available issue. Letters and responses are short.

Maximum word length: 500 words

No abstract

Maximum number of references: 10

#### **Consideration of Sex and Gender in Research**

While the concepts of both "sex" and "gender" are widely recognized as important considerations in health research, the presence of these and other key determinants of health in research findings remains quite variable in the published literature. In an effort to close this knowledge gap in relation to the implications of both sex and gender in the public health research evidence base, the CJPH requires all authors to answer the following questions as part of the manuscript submission process:

- 1. Are sex (biological) considerations taken into account in this manuscript? Yes/No
- 2. Are gender (socio-cultural) considerations taken into account in this manuscript? Yes/No
- 3. If YES, please describe how sex and/or gender considerations are considered in your manuscript (2000 character limit).
- 4. If NO, please explain why sex and/or gender considerations are not applicable in your manuscript.

# Requirement for Meaningful Engagement of First Nations, Inuit, Métis, and Indigenous Peoples in Publications About Them

In its December 2020 issue (Volume 111, Number 6), CJPH proudly launched its policy with regard to publication of health research on Indigenous Peoples (Smylie et al., 2020; see also two accompanying editorials: Potvin 2020; Marsden et al. 2020). The policy explicitly requires that articles submitted to CJPH reporting on a study about First Nations, Inuit, Métis and Indigenous Peoples from Canada and other countries explain how the researchers engaged with concerned communities and how the interpretation and contextualization of the results take into account the experiential knowledge of those whom the research is about. This policy applies to all research, regardless of whether it is using primary or secondary data.

CJPH requires that all authors answer the following questions as part of the manuscript submission process:

- 1. Are First Nations, Inuit, Métis, and/or Indigenous Peoples or populations a focus of this submission? Yes/No
- 2. If yes, were the relevant Indigenous Peoples or populations engaged in the study and/or preparation of this submission? Yes/No
- 3. If yes, please summarize how the relevant Indigenous Peoples or populations have been engaged as individuals and collectively in the study and/or preparation of this submission (2000 character limit).

#### **Editorial Procedure**

#### **Double-blind Peer Review**

This journal follows a double-blind reviewing procedure (except for IPP submissions, which are non-blinded: see process outlined above in "Innovations in Policy and Practice" under <u>Sections of the Journal</u>).

Self-identifying citations and references in the article text should either be avoided or left blank.

#### **Title Page**

The title page should include:

- A concise and informative title
- The full name(s) of the author(s)
- The affiliation(s) and address(es) of the author(s).

  Note: The primary affiliation for each author should be the institution where the majority of their work was done. If an author has subsequently moved, the current address may additionally be stated. Addresses will not be updated or changed after publication of the article.
- The e-mail address and telephone number of the corresponding author
- If available, the 16-digit ORCID of the author(s)
- A conflict of interest statement under the heading Declarations (see <u>Disclosure of Potential Conflicts of Interest</u> section)
- The word counts for the abstract and for the body of the text (i.e., not including tables/figures/references/supplementary material)

## **Abstract**

Please consult the <u>Sections of the Journal</u> information and structure your abstract accordingly.

#### **Keywords**

Please provide 4 to 6 MeSH keywords which can be used for indexing purposes. These should be placed directly after the Abstract.

#### **Translation of Abstract**

The CJPH is a bilingual journal and all abstracts and keywords must be published in both official languages of Canada. Please include a professional-quality translation of both the Abstract and the Keywords of your paper directly after the original-language versions. If you wish, you may request to be billed for translation by CJPH translation services at a cost of CAD \$0.32/word. In this case, please include in your covering letter your request as well as your full invoicing information:

Name of invoicee, department name, name of institution, full institutional address, phone number, e-mail address.

#### **Text**

#### **Text Formatting**

Manuscripts should be submitted in Word. Please include the article title in your Blinded Manuscript file.

- Use a normal, plain font (e.g., 10-point Times Roman) for text.
- Use italics for emphasis.
- Use the automatic page numbering function to number the pages.
- Do not use field functions.
- Use tab stops or other commands for indents, not the space bar.
- Use the table function, not spreadsheets, to make tables.
- Use the equation editor or MathType for equations.
- Save your file in docx format (Word 2007 or higher) or doc format (older Word versions).

#### Headings

Please use no more than three levels of displayed headings.

#### "So What" Section

All authors of research submissions and Innovations in Policy and Practice (IPP) submissions are required to include a section at the end of the paper (before the References section) which provides bullet answers to two questions with respect to the import of their research. NOTE that this section does not count toward the overall word count of the manuscript.

For research papers (quantitative/qualitative/mixed/population health intervention), please use the heading "Contributions to knowledge" and use bullets to provide answers to the following two questions (100 words maximum per question). Please include the two questions, followed by their respective bullets:

- What does this study add to existing knowledge?
- What are the key implications for public health interventions, practice or policy?

For IPP papers, please use the heading "Implications for policy and practice" and use bullets to provide answers to the following two questions (100 words maximum per question). Please include the two questions, followed by their respective bullets:

- What are the innovations in this policy or program?
  - o Explain why this policy or program is considered an innovation. Example responses: applying/adapting an accepted practice or model to a novel problem; development of a new practice or model with preliminary evidence of success; challenging the prevailing scope and practice of public health with corresponding rationale; etc.
- What are the burning research questions for this innovation?
  - o i.e., What would be needed to scale up the innovation, and/or do rigorous evaluation research to corroborate preliminary findings?

Abbreviations should be defined at first mention and used consistently thereafter. It is not CJPH style to include a list of abbreviations.

#### **Footnotes**

CJPH preference is that footnotes be avoided if possible and the information included in the text instead; at the least, the number of footnotes should be kept to a minimum.

Footnotes can be used to give additional information, which may include the citation of a reference included in the reference list. They should not consist solely of a reference citation, and they should never include the bibliographic details of a reference. They should also not contain any figures or tables.

Footnotes to the text are numbered consecutively; those to tables should be indicated by superscript lower-case letters (or asterisks for significance values and other statistical data). Footnotes to the title or the authors of the article are not given reference symbols.

Always use footnotes instead of endnotes.

## Acknowledgements

Acknowledgements of people, grants, funds, etc. should be placed in a separate section on the title page. The names of funding organizations should be written in full.

#### Acknowledgement of Material from Published Report

Submissions that include material from a published report (i.e., a thesis or dissertation; a published report from government or any other source) must acknowledge the source in two places: the covering letter of the submission, and the Acknowledgements section.

For a thesis or dissertation: include an acknowledgement as well as a full citation in the paper.

For government or other source report: include an acknowledgement that the material was taken from the report, and that permission has been obtained to reprint it. For reports with multiple authors, authorization from all authors should be obtained; example statement: "All major contributors of this work were contacted and agree to this publication."

## **Use of Canadian Spellings**

Please use the "u" in such words as "neighbour(hood)", "colour", "favour", "honour", etc.

Please use the "e" in such words as "acknowledgement(s)", "judgement".

Please use "centre" instead of "center" (except in the proper name "US Centers for Disease Control and Prevention"), "program" instead of "programme", "-ize" instead of "-ise" (i.e., authorize/authorization, organize/organization, etc.).

#### **Manuscript Submission**

Submission of a manuscript implies: that the work described has not been published before; that it is not under consideration for publication anywhere else; that its publication has been approved by all co- authors, if any, as well as by the responsible authorities – tacitly or explicitly – at the institute where the work has been carried out. The publisher will not be held legally responsible should there be any claims for compensation.

#### **Permissions**

Authors wishing to include figures, tables, or text passages that have already been published elsewhere are required to obtain permission from the copyright owner(s) for both the print and online format and to include evidence that such permission has been granted when submitting their papers. Any material received without such evidence will be assumed to originate from the authors.

#### Online Submission

Please follow the hyperlink "Submit online" on the right and upload all of your manuscript files following the instructions given on the screen.

#### References

#### Citation

Authors should follow the APA reference style. Cite references in the text by name and year in parentheses. Some examples:

- > Negotiation research spans many disciplines (Thompson 1990).
- > This result was later contradicted by Becker and Seligman (1996).
- > This effect has been widely studied (Abbott 1991; Barakat et al. 1995; Kelso and Smith 1998; Medvec et al. 1999).

#### Reference List

The list of references should only include works that are cited in the text and that have been published or accepted for publication. Personal communications and unpublished works should only be mentioned in the text. Do not use footnotes or endnotes as a substitute for a reference list.

Reference list entries should be alphabetized by the last names of the first author of each work.

#### > Journal article

Harris, M., Karper, E., Stacks, G., Hoffman, D., DeNiro, R., Cruz, P., et al. (2001). Writing labs and the Hollywood connection. *Journal of Film Writing*, 44(3), 213–245.

## > Article by DOI

Slifka, M. K., & Whitton, J. L. (2000) Clinical implications of dysregulated cytokine production. *Journal of Molecular Medicine*, https://doi.org/10.1007/s001090000086

#### > Book

Calfee, R. C., & Valencia, R. R. (1991). *APA guide to preparing manuscripts for journal publication*. Washington, DC: American Psychological Association.

#### > Book chapter

O'Neil, J. M., & Egan, J. (1992). Men's and women's gender role journeys: Metaphor for healing, transition, and transformation. In B. R. Wainrib (Ed.), *Gender issues across the life cycle* (pp. 107–123). New York: Springer.

#### > Online document

Abou-Allaban, Y., Dell, M. L., Greenberg, W., Lomax, J., Peteet, J., Torres, M., & Cowell, V. (2006). Religious/spiritual commitments and psychiatric practice. Resource document.

American Psychiatric Association.

http://www.psych.org/edu/other res/lib archives/archives/200604.pdf. Accessed 25 June 2007.

Journal names and book titles should be italicized.

For authors using EndNote, Springer provides an output style that supports the formatting of in-text citations and reference list.

EndNote style (zip, 3 kB)

#### **Tables**

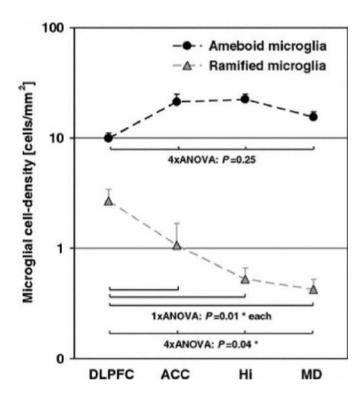
- All tables are to be numbered using Arabic numerals.
- Tables should always be cited in text in consecutive numerical order.
- For each table, please supply a table caption (title) explaining the components of the table.
- Identify any previously published material by giving the original source in the form of a reference at the end of the table caption.
- Please place tables (as well as any appendices/boxes) after the References list in your paper.
- Footnotes to tables should be indicated by superscript lower-case letters (or asterisks for significance values and other statistical data) and included beneath the table body.

## **Artwork and Illustrations Guidelines**

**Electronic Figure Submission** 

- Supply all figures electronically.
- Indicate what graphics program was used to create the artwork.
- For vector graphics, the preferred format is EPS; for halftones, please use TIFF format. MS Office files are also acceptable.
- Vector graphics containing fonts must have the fonts embedded in the files.
- Name your figure files with "Fig" and the figure number, e.g., Fig1.eps.

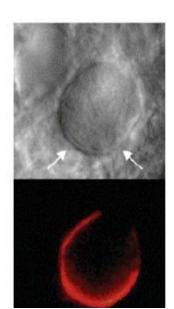
#### Line Art




- Definition: Black and white graphic with no shading.
- Do not use faint lines and/or lettering and check that all lines and lettering within the figures are legible at final size.
- All lines should be at least 0.1 mm (0.3 pt) wide.
- Scanned line drawings and line drawings in bitmap format should have a minimum resolution of 1200 dpi.
- Vector graphics containing fonts must have the fonts embedded in the files.

#### Halftone Art

- Definition: Photographs, drawings, or paintings with fine shading, etc.
- If any magnification is used in the photographs, indicate this by using scale bars within the figures themselves.
- Halftones should have a minimum resolution of 300 dpi.



#### **Combination Art**



- Definition: a combination of halftone and line art, e.g., halftones containing line drawing, extensive lettering, color diagrams, etc.
- Combination artwork should have a minimum resolution of 600 dpi.

#### Colour Art

- Colour art is free of charge for online publication.
- If black and white will be shown in the print version, make sure that the main information will still be visible.
   Many colours are not distinguishable from one another when converted to black and white. A simple way to check this is to make a xerographic copy to see if the necessary distinctions between the different colours are still apparent.
- If the figures will be printed in black and white, do not refer to colour in the captions.
- Colour illustrations should be submitted as RGB (8 bits per channel).

## Figure Lettering

- To add lettering, it is best to use Helvetica or Arial (sans serif fonts).
- Keep lettering consistently sized throughout your final-sized artwork, usually about 2-3 mm (8-12 pt).
- Variance of type size within an illustration should be minimal, e.g., do not use 8-pt type on an axis and 20-pt type for the axis label.
- Avoid effects such as shading, outline letters, etc.
- Do not include titles or captions within your illustrations.

## **Figure Numbering**

- All figures are to be numbered using Arabic numerals.
- Figures should always be cited in text in consecutive numerical order.
- Figure parts should be denoted by lowercase letters (a, b, c, etc.).
- If an appendix appears in your article and it contains one or more figures, continue the consecutive numbering of the main text. Do not number the appendix figures, "A1, A2, A3, etc." Figures in online appendices (Electronic Supplementary Material) should, however, be numbered separately.

#### **Figure Captions**

- Each figure should have a concise caption describing accurately what the figure depicts. Include the captions in the text file of the manuscript, not in the figure file.
- Figure captions begin with the term Fig. in bold type, followed by the figure number, also in bold type.
- No punctuation is to be included after the number, nor is any punctuation to be placed at the end of the caption.
- Identify all elements found in the figure in the figure caption; and use boxes, circles, etc., as coordinate points in graphs.
- Identify previously published material by giving the original source in the form of a reference citation at the end of the figure caption.

## Figure Placement and Size

- Figures should be submitted separately from the text, if possible.
- When preparing your figures, size figures to fit in the column width.
- For large-sized journals, the figures should be 84 mm (for double-column text areas) or 174 mm (for single-column text areas) wide and not higher than 234 mm.
- For small-sized journals, the figures should be 119 mm wide and not higher than 195 mm.

#### **Permissions**

If you include figures that have already been published elsewhere, you must obtain permission from the copyright owner(s) for both the print and online format. Please be aware that some publishers do not grant electronic rights for free and that Springer will not be able to refund any costs that may have occurred to receive these permissions. In such cases, material from other sources should be used.

## Accessibility

In order to give people of all abilities and disabilities access to the content of your figures, please make sure that

- All figures have descriptive captions (blind users could then use a text-to-speech software or a text-to-Braille hardware)
- Patterns are used instead of or in addition to colours for conveying information (colourblind users would then be able to distinguish the visual elements)
- Any figure lettering has a contrast ratio of at least 4.5:1

Springer accepts electronic multimedia files (animations, movies, audio, etc.) and other supplementary files to be published online along with an article or a book chapter. This feature can add dimension to the author's article, as certain information cannot be printed or is more convenient in electronic form.

Before submitting research datasets as electronic supplementary material, authors should read the journal's Research data policy. We encourage research data to be archived in data repositories wherever possible.

## **Submission**

- Supply all supplementary material in standard file formats.
- Please include in each file the following information: article title, journal name, author names; affiliation and e-mail address of the corresponding author.
- To accommodate user downloads, please keep in mind that larger-sized files may require very long download times and that some users may experience other problems during downloading.

## Audio, Video, and Animations

Aspect ratio: 16:9 or 4:3Maximum file size: 25 GB

• Minimum video duration: 1 sec

Supported file formats: avi, wmv, mp4, mov, m2p, mp2, mpg, mpeg, flv, mxf, mts, m4v, 3gp

#### **Text and Presentations**

- Submit your material in PDF format; .doc or .ppt files are not suitable for long-term viability.
- A collection of figures may also be combined in a PDF file.

## Spreadsheets

• Spreadsheets should be submitted as .csv or .xlsx files (MS Excel).

#### **Specialized Formats**

• Specialized format such as .pdb (chemical), .wrl (VRML), .nb (Mathematica notebook), and .tex can also be supplied.

#### **Collecting Multiple Files**

• It is possible to collect multiple files in a .zip or .gz file.

#### **Numbering**

- If supplying any supplementary material, the text must make specific mention of the material as a citation, similar to that of figures and tables.
- Refer to the supplementary files as "Online Resource", e.g., "... as shown in the animation (Online Resource 3)", "... additional data are given in Online Resource 4".
- Name the files consecutively, e.g. "ESM\_3.mpg", "ESM\_4.pdf".

## **Captions**

• For each supplementary material, please supply a concise caption describing the content of the file.

## **Processing of Supplementary Files**

 Electronic supplementary material will be published as received from the author without any conversion, editing, or reformatting.

#### Accessibility

In order to give people of all abilities and disabilities access to the content of your supplementary files, please make sure that

- The manuscript contains a descriptive caption for each supplementary material
- Video files do not contain anything that flashes more than three times per second (so that users prone to seizures caused by such effects are not put at risk)

## **Author Tools to Prepare Your Article**

For your convenience, Springer has developed macros and templates to help you prepare your article. For information about the preferred format for this journal, please refer to the Instructions for Authors.

#### Word template

The document template provides predefined style formats for all the types of content that are part of an article. It can be used with Word 2000 and higher.

## Word template (zip, 154 kB)

## LaTeX macro package

The LaTex2e macro package supports various journal layouts. For information about which layout option to use, please refer to the section "Text" on the right.

#### LaTeX macro package (zip, 182 kB)

## **After Acceptance**

Upon acceptance, your article will be exported to Production to undergo typesetting. Once typesetting is complete, you will receive a link asking you to confirm your affiliation, choose the publishing model for your article as well as arrange rights and payment of any associated publication cost.

Once you have completed this, your article will be processed and you will receive the proofs.

## Article publishing agreement

Authors will be asked to grant the Publisher an exclusive licence to publish the article. This ensures that copyright remains with the author.

## Offprints

Offprints can be ordered by the corresponding author.

#### **Colour Illustrations**

Publication of colour illustrations is free of charge.

## **Proofreading**

The purpose of the proof is to check for typesetting or conversion errors and the completeness and accuracy of the text, tables and figures. Substantial changes in content, e.g., new results, corrected values, title and authorship, are not allowed without the approval of the Editor.

After online publication, further changes can only be made in the form of an Erratum, which will be hyperlinked to the article.

#### Online First

The article will be published online after receipt of the corrected proofs. This is the official first publication citable with the DOI. After release of the printed version, the paper can also be cited by issue and page numbers.

## **Open Choice**

Open Choice allows you to publish open access in more than 1850 Springer Nature journals, making your research more visible and accessible immediately on publication.

Article processing charges (APCs) vary by journal – view the full list Benefits:

- Increased researcher engagement: Open Choice enables access by anyone with an internet connection, immediately on publication.
- Higher visibility and impact: In Springer hybrid journals, OA articles are accessed 4 times more often on average, and cited 1.7 more times on average\*.

• Easy compliance with funder and institutional mandates: Many funders require open access publishing, and some take compliance into account when assessing future grant applications.

It is easy to find funding to support open access – please see our funding and support pages for more information.

\* Within the first three years of publication. Springer Nature hybrid journal OA impact analysis, 2018.

#### **Open Choice**

#### **Funding and Support pages**

## Copyright and license term – CC BY

Open Choice articles do not require transfer of copyright as the copyright remains with the author. In opting for open access, the author(s) agree to publish the article under the Creative Commons Attribution License.

Find more about the license agreement

## **Research Data Policy**

The journal encourages authors, where possible and applicable, to deposit data that support the findings of their research in a public repository. Authors and editors who do not have a preferred repository should consult Springer Nature's list of repositories and research data policy.

#### List of Repositories

## Research Data Policy

General repositories – for all types of research data – such as figshare and Dryad may also be used.

Datasets that are assigned digital object identifiers (DOIs) by a data repository may be cited in the reference list. Data citations should include the minimum information recommended by DataCite: authors, title, publisher (repository name), identifier.

#### DataCite

Springer Nature provides a research data policy support service for authors and editors, which can be contacted at <a href="mailto:researchdata@springernature.com">researchdata@springernature.com</a>.

This service provides advice on research data policy compliance and on finding research data repositories. It is independent of journal, book and conference proceedings editorial offices and does not advise on specific manuscripts.

#### **Helpdesk**

## **Ethical Responsibilities of Authors**

This journal is committed to upholding the integrity of the scientific record. As a member of the Committee on Publication Ethics (COPE), the journal will follow the COPE guidelines on how to deal with potential acts of misconduct.

Authors should refrain from misrepresenting research results which could damage the trust in the journal, the professionalism of scientific authorship, and ultimately the entire scientific endeavour. Maintaining integrity of the research and its presentation is helped by following the rules of good scientific practice, which include†:

- The manuscript should not be submitted to more than one journal for simultaneous consideration.
- The submitted work should be original and should not have been published elsewhere in any form or language (partially or in full), unless the new work concerns an expansion of previous work. (Please provide transparency on the re-use of material to avoid the concerns about text-recycling ('self-plagiarism').)
- A single study should not be split up into several parts to increase the quantity of submissions and submitted to various journals or to one journal over time (i.e., 'salami-slicing/publishing').
- Concurrent or secondary publication is sometimes justifiable, provided certain conditions are met. Examples include: translations or a manuscript that is intended for a different group of readers.
- Results should be presented clearly, honestly, and without fabrication, falsification or inappropriate data manipulation (including image-based manipulation). Authors should adhere to discipline-specific rules for acquiring, selecting and processing data.
- No data, text, or theories by others are presented as if they were the author's own ('plagiarism'). Proper
  acknowledgements to other works must be given (this includes material that is closely copied (near
  verbatim), summarized and/or paraphrased), quotation marks (to indicate words taken from another source)
  are used for verbatim copying of material, and permissions secured for material that is copyrighted.
- Important note: the journal may use software to screen for plagiarism.
- Authors should make sure they have permissions for the use of software, questionnaires/(web) surveys and scales in their studies (if appropriate).
- Authors should avoid untrue statements about an entity (who can be an individual person or a company) or
  descriptions of their behaviour or actions that could potentially be seen as personal attacks or allegations
  about that person.
- Research that may be misapplied to pose a threat to public health or national security should be clearly
  identified in the manuscript (e.g., dual use of research). Examples include creation of harmful consequences
  of biological agents or toxins, disruption of immunity of vaccines, unusual hazards in the use of chemicals,
  weaponization of research/technology (among others).
- Authors are strongly advised to ensure the author group, the Corresponding Author, and the order of
  authors are all correct at submission. Adding and/or deleting authors during the revision stages is generally
  not permitted, but in some cases may be warranted. Reasons for changes in authorship should be explained
  in detail, and will require the completion of a <u>form</u> signed by all co-authors. Please note that changes to
  authorship cannot be made after acceptance of a manuscript.

Upon request, authors should be prepared to send relevant documentation or data in order to verify the validity of the results presented. This could be in the form of raw data, samples, records, etc. Sensitive information in the form of confidential or proprietary data is excluded.

†All of the above are guidelines and authors need to make sure to respect third parties rights, such as copyright and/or moral rights.

If there is suspicion of misbehaviour or alleged fraud, the Journal and/or Publisher will carry out an investigation following COPE guidelines. If, after investigation, there are valid concerns, the author(s) concerned will be contacted under their given e-mail address and given an opportunity to address the issue. Depending on the situation, this may result in the Journal's and/or Publisher's implementation of the following measures, including but not limited to:

- If the manuscript is still under consideration, it may be rejected and returned to the author.
- If the article has already been published online, depending on the nature and severity of the infraction:
  - o an erratum/correction may be placed with the article
  - o an expression of concern may be placed with the article
  - o or in severe cases, retraction of the article may occur. The reason will be given in the published erratum, expression of concern or retraction note. Please note that retraction means that the article is maintained on the platform, watermarked "retracted" and the explanation for the retraction is provided in a note linked to the watermarked article.
- The author's institution may be informed.
- A notice of suspected transgression of ethical standards in the peer review system may be included as part of the author's and article's bibliographic record.

## **Acknowledgement of Material from a Published Report**

Submissions that include material from a published report (i.e., a thesis or dissertation; a published report from government or any other source) must acknowledge the source in two places: the covering letter of the submission, and the Acknowledgements section.

For a thesis or dissertation: include an acknowledgement as well as a full citation in the paper.

For government or other source report: include an acknowledgement that the material was taken from the report, and that permission has been obtained to reprint it. The permission statement should indicate "All major contributors of this work were contacted and agree to this publication."

For a preprint: Authors should disclose details of preprint posting, including DOI and licensing terms, upon submission of the manuscript or at any other point during consideration. Please include mention in the cover letter and in the Acknowledgements section on the Title Page. For full details visit this link: <a href="Springer policy">Springer policy</a>.

#### **Fundamental errors**

Authors have an obligation to correct mistakes once they discover a significant error or inaccuracy in their published article. The author(s) is/are requested to contact the journal and explain in what sense the error is impacting the article. A decision on how to correct the literature will depend on the nature of the error. This may be a correction or retraction. The retraction note should provide transparency as to which parts of the article are impacted by the error.

## Suggesting/excluding reviewer

Authors are welcome to suggest suitable reviewers and/or request the exclusion of certain individuals when they submit their manuscripts. When suggesting reviewers, authors should make sure they are totally independent and not connected to the work in any way. It is strongly recommended to suggest a mix of reviewers from different countries and different institutions. When suggesting reviewers, the Corresponding Author must provide an institutional email address for each suggested reviewer, or, if this is not possible, to include other means of verifying the identity, such as a link to a

personal homepage, a link to the publication record or a researcher or author ID in the submission letter. Please note that the Journal may not use the suggestions, but suggestions are appreciated and may help facilitate the peer review process.

## **Authorship Principles**

These guidelines describe authorship principles and good authorship practices to which prospective authors should adhere.

#### Authorship clarified

The Journal and Publisher assume all authors agreed with the content and that all gave explicit consent to submit and that they obtained consent from the responsible authorities at the institute/organization where the work has been carried out, before the work is submitted.

The Publisher does not prescribe the kinds of contributions that warrant authorship. It is recommended that authors adhere to the guidelines for authorship that are applicable in their specific research field. In absence of specific guidelines it is recommended to adhere to the following guidelines a,b:

All authors whose names appear on the submission:

- 1. made substantial contributions to the conception or design of the work; or the acquisition, analysis, or interpretation of data; or the creation of new software used in the work;
- 2. drafted the work or revised it critically for important intellectual content;
- 3. approved the version to be published; and
- 4. agree to be accountable for all aspects of the work in ensuring that questions related to the accuracy or integrity of any part of the work are appropriately investigated and resolved.

#### Based on/adapted from:

- a. ICMJE, <u>Defining the Role of Authors and Contributors</u>
- b. Transparency in authors' contributions and responsibilities to promote integrity in scientific publication, McNutt at all, PNAS February 27, 2018 <a href="https://doi.org/10.1073/pnas.1715374115">https://doi.org/10.1073/pnas.1715374115</a>

## **Role of the Corresponding Author**

One author is assigned as Corresponding Author and acts on behalf of all co-authors and ensures that questions related to the accuracy or integrity of any part of the work are appropriately addressed. The Corresponding Author is responsible for the following requirements:

- ensuring that all listed authors have approved the manuscript before submission, including the names and order of authors;
- managing all communication between the Journal and all co-authors, before and after publication\*;
- providing transparency on re-use of material and mentioning any unpublished material (for example manuscripts in press) included in the manuscript in a cover letter to the Editor;
- making sure disclosures, declarations and transparency on data statements from all authors are included in the manuscript as appropriate (see above).

\*The requirement of managing all communication between the journal and all co-authors during submission and proofing may be delegated to a Contact or Submitting Author. In this case please make sure the Corresponding Author is clearly indicated in the manuscript.

#### **Author Contributions**

The Publisher recommends authors include contribution statements in the work that specifies the contribution of every author in order to promote transparency. These contributions should be listed at the end of the submission.

Examples of such statement(s) are shown below:

Free text:

All authors contributed to the study conception and design. Material preparation, data collection and analysis were performed by [full name], [full name] and [full name]. The first draft of the manuscript was written by [full name] and all authors commented on previous versions of the manuscript. All authors read and approved the final manuscript.

For **review articles** where discrete statements are less applicable, a statement should be included as to who had the idea for the article, who performed the literature search and data analysis, and who drafted and/or critically revised the work.

For articles that are based primarily on the **student's dissertation or thesis**, it is recommended that the student is usually listed as principal author <sup>c.</sup>

Based on:

c. A Graduate Student's Guide to Determining Authorship Credit and Authorship Order, APA Science Student Council 2006, https://www.apa.org/science/leadership/students/authorship-paper.pdf

Please make sure that the names of all authors are present and correctly spelled, and that addresses and affiliations are current.

Adding and/or deleting authors at revision stage is generally not permitted, but in some cases it may be warranted. Reasons for these changes in authorship should be explained. Approval of the change during revision is at the discretion of the Editor-in-Chief. Please note that journals may have individual policies on adding and/or deleting authors during revision stage.

#### **Author identification**

Authors are recommended to use their ORCID ID when submitting an article for consideration or acquire an ORCID ID via the submission process.

#### **Deceased or incapacitated authors**

For cases in which a co-author dies or is incapacitated during the writing, submission, or peer-review process, and the co-authors feel it is appropriate to include the author, co-authors should obtain approval from a (legal) representative; this could be a direct relative.

#### **Authorship issues or disputes**

In the case of an authorship dispute during peer review or after acceptance and publication, the Journal will not be in a position to investigate or adjudicate. Authors will be asked to resolve the dispute themselves. If they are unable, the

Journal reserves the right to withdraw a manuscript from the editorial process, or in the case of a published paper, raise the issue with the authors' institution(s) and abide by its guidelines.

#### Confidentiality

Authors should treat all communication with the Journal as confidential, which includes correspondence with direct representatives from the Journal such as Editors-in-Chief and/or Handling Editors and reviewers' reports unless explicit consent has been received to share information.

#### **Compliance With Ethical Standards**

To ensure objectivity and transparency in research and to ensure that accepted principles of ethical and professional conduct have been followed, authors should include information regarding sources of funding, potential conflicts of interest (financial or non-financial), informed consent if the research involved human participants, and a statement on welfare of animals if the research involved animals. Authors should include the following statements (if applicable) in a separate section entitled "Compliance with Ethical Standards" when submitting a paper:

- > Disclosure of potential conflicts of interest
- > Research involving Human Participants and/or Animals
- > Informed consent

Please note that standards could vary slightly per journal dependent on their peer review policies (i.e., single- or double-blind peer review) as well as per journal subject discipline. Before submitting your article, check the instructions following this section carefully.

The corresponding author should be prepared to collect documentation of compliance with ethical standards and send if requested during peer review or after publication.

The Editors reserve the right to reject manuscripts that do not comply with the above-mentioned guidelines. The author will be held responsible for false statements or failure to fulfill the above-mentioned guidelines.

#### **Disclosure of Potential Conflicts of Interest**

Authors must disclose all relationships or interests that could have direct or potential influence or impart bias on the work. Although an author may not feel there is any conflict, disclosure of relationships and interests provides a more complete and transparent process, leading to an accurate and objective assessment of the work. Awareness of a real or perceived conflict of interest is a perspective to which the readers are entitled. This is not meant to imply that a financial relationship with an organization that sponsored the research or compensation received for consultancy work is inappropriate. Examples of potential conflicts of interest that are directly or indirectly related to the research may include but are not limited to the following:

- Research grants from funding agencies (please give the research funder and the grant number)
- Honoraria for speaking at symposia
- Financial support for attending symposia
- Financial support for educational programs
- Employment or consultation
- Support from a project sponsor

- Position on advisory board or board of directors or other type of management relationships
- Multiple affiliations
- Financial relationships, for example equity ownership or investment interest
- Intellectual property rights (e.g., patents, copyrights and royalties from such rights)
- Holdings of spouse and/or children that may have financial interest in the work

In addition, interests that go beyond financial interests and compensation (non-financial interests) that may be important to readers should be disclosed. These may include but are not limited to personal relationships or competing interests directly or indirectly tied to this research, or professional interests or personal beliefs that may influence your research.

All manuscripts must contain the following sections on the Title Page under the heading 'Declarations'.

If any of the sections are not relevant to your manuscript, please include the heading and write 'Not applicable' for that section.

Funding (information that explains whether and by whom the research was supported)

**Conflict of interest** (include appropriate disclosures)

Ethics approval (include appropriate approvals or waivers)

Consent to participate (include appropriate consent statements)

Consent for publication (consent statement regarding publishing an individual's data or image)

Availability of data and material (data transparency)

**Code availability** (software application or custom code)

**Author contributions** 

More details can be found here.

See below examples of disclosures:

Funding: This study was funded by X (grant number X).

**Conflict of interest:** Author A has received research grants from Company A. Author B has received a speaker honorarium from Company X and owns stock in Company Y. Author C is a member of committee Z.

If no conflict exists, the authors should state:

Conflict of interest None to declare.

## **Research Involving Human Participants and/or Animals**

## 1) Statement of human rights

When reporting studies that involve human participants, authors should include a statement that the studies have been approved by the appropriate institutional and/or national research ethics committee and have been performed in

accordance with the ethical standards as laid down in the 1964 Declaration of Helsinki and its later amendments or comparable ethical standards.

If doubt exists whether the research was conducted in accordance with the 1964 Helsinki Declaration or comparable standards, the authors must explain the reasons for their approach, and demonstrate that the independent ethics committee or institutional review board explicitly approved the doubtful aspects of the study.

If a study was granted exemption from requiring ethics approval, this should also be detailed in the manuscript (including the name of the ethics committee that granted the exemption and the reasons for the exemption).

The following statements should be included in the Declarations section of the Title Page:

**Ethical approval:** "All procedures performed in studies involving human participants were in accordance with the ethical standards of the institutional and/or national research committee (include name of committee + reference number) and with the 1964 Helsinki declaration and its later amendments or comparable ethical standards."

## **Ethical approval retrospective studies**

Although retrospective studies are conducted on already available data or biological material (for which formal consent may not be needed or is difficult to obtain), ethical approval may be required dependent on the law and the national ethical guidelines of a country. Authors should check with their institution to make sure they are complying with the specific requirements of their country.

## 2) Statement on the welfare of animals

The welfare of animals used for research must be respected. When reporting experiments on animals, authors should indicate whether the international, national, and/or institutional guidelines for the care and use of animals have been followed, and that the studies have been approved by a research ethics committee at the institution or practice at which the studies were conducted (where such a committee exists). Please provide the name of ethics committee and relevant permit number.

For studies with animals, the following statement should be included in Declarations section of the Title Page:

**Ethical approval:** "All applicable international, national, and/or institutional guidelines for the care and use of animals were followed."

If applicable (where such a committee exists): "All procedures performed in studies involving animals were in accordance with the ethical standards of the institution or practice at which the studies were conducted. [include name of committee + permit number]"

If articles do not contain studies with human participants or animals by any of the authors, please select one of the following statements:

"This article does not contain any studies with human participants performed by any of the authors."

"This article does not contain any studies with animals performed by any of the authors."

"This article does not contain any studies with human participants or animals performed by any of the authors."

All individuals have individual rights that are not to be infringed. Individual participants in studies have, for example, the right to decide what happens to the (identifiable) personal data gathered, to what they have said during a study or an interview, as well as to any photograph that was taken. Hence it is important that all participants gave their informed consent in writing prior to inclusion in the study. Identifying details (names, dates of birth, identity numbers and other information) of the participants that were studied should not be published in written descriptions, photographs, and genetic profiles unless the information is essential for scientific purposes and the participant (or parent or guardian if the participant is incapable) gave written informed consent for publication. Complete anonymity is difficult to achieve in some cases, and informed consent should be obtained if there is any doubt. For example, masking the eye region in photographs of participants is inadequate protection of anonymity. If identifying characteristics are altered to protect anonymity, such as in genetic profiles, authors should provide assurance that alterations do not distort scientific meaning.

The following statement should be included:

Informed consent: "Informed consent was obtained from all individual participants included in the study."

If identifying information about participants is available in the article, the following statement should be included:

"Additional informed consent was obtained from all individual participants for whom identifying information is included in this article.

## **English Language Support**

For editors and reviewers to accurately assess the work presented in your manuscript, you need to ensure the English language is of sufficient quality to be understood. If you need help with writing in English, you should consider:

- Asking a colleague who is a native English speaker to review your manuscript for clarity.
- Visiting the English language tutorial which covers the common mistakes when writing in English.
- Using a professional language editing service where editors will improve the English to ensure that your
  meaning is clear and identify problems that require your review. Two such services are provided by our
  affiliates Nature Research Editing Service and American Journal Experts. Springer authors are entitled to a
  10% discount on their first submission to either of these services. Simply follow the links below:

#### English language tutorial

**Nature Research Editing Service** 

## **American Journal Experts**

Please note that the use of a language editing service is not a requirement for publication in this journal and does not imply or guarantee that the article will be selected for peer review or accepted.

If your manuscript is accepted, it will be checked by our copyeditors for spelling and formal style before publication.



## http://www.springer.com/journal/41997

Canadian Journal of Public Health A Publication of The Canadian Public Health Association

Editor-in-Chief: Potvin, L.

ISSN: 0008-4263 (print version)

ISSN: 1920-7476 (electronic version)

Journal no. 41997